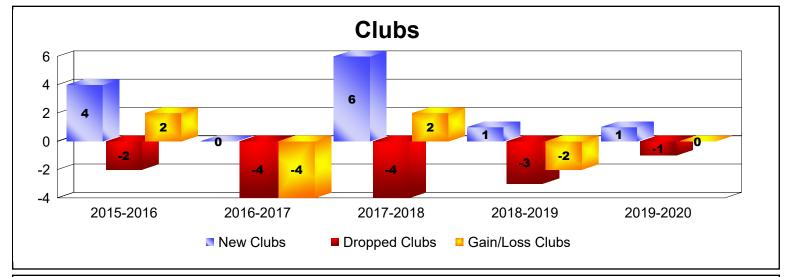
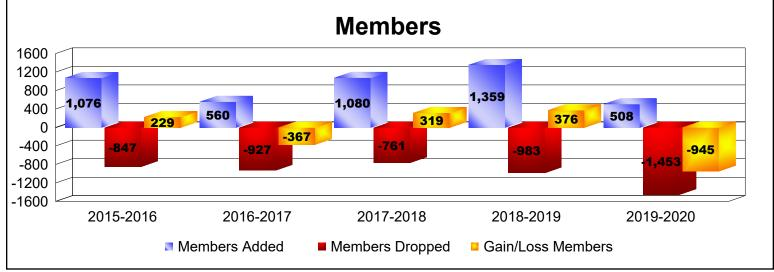
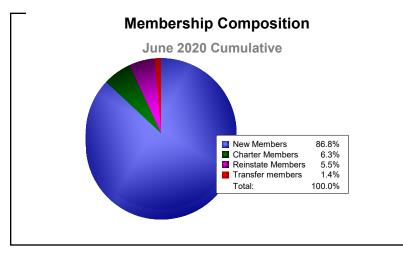
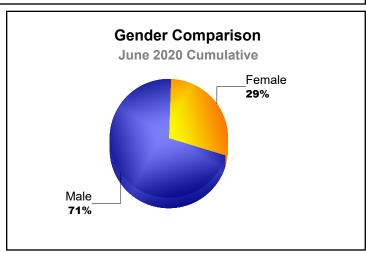
District 355 D As of June 2020 Cumulative

Year	New Clubs	Dropped Clubs	Gain/ Loss Clubs	New Members	Charter Members	Reinstate Members	Transfer Members	Total Member Added	Total Members Dropped	Gain/ Loss Members
2015-2016	4	-2	2	872	167	33	4	1076	-847	229
2016-2017	0	-4	-4	531	5	17	7	560	-927	-367
2017-2018	6	-4	2	805	242	25	8	1080	-761	319
2018-2019	1	-3	-2	1197	104	50	8	1359	-983	376
2019-2020	1	-1	0	441	32	28	7	508	-1453	-945
Average	2	-3	0	769	110	31	7	917	-994	-78









MBR0065 Page 1 of 1 7/7/2020 3:45:26AM